

→ Wellcome Collection, London

A fascinating museum, library and exhibition space that celebrates the connections between science, medicine, life and art. A complete sign scheme integrated with the newly refurbished spaces. Design by Holmes Wood.

The people behind the signs.

The Rivermeade team is the strength of the company. Many at Rivermeade have been with us for all or most of their working lives – staff turnover is minimal. We work closely together, support each other with only one goal – to give the best possible service to our customers.



We make everything here.

That way we keep control of quality and delivery. We have factories in London and Gateshead and a works team that is multi-disciplined and dedicated. This gives us a huge degree of flexibility throughout the design development and manufacturing process to ensure that your signs are ready on time and made to the most exacting standards. Designers and specifiers are encouraged to visit us – there is always interesting work to see.











* Battersea Power Station, London The iconic Grade II* listed building and surrounding area now re-created as an exciting mix-use commercial and residential neighbourhood. Large scale external signs as well as internal signs in the residences. Design by Holmes Wood.

Public & commercial

Aga Khan Centre London

Battersea Power Station

BBC Salford

Bloomberg, London

Derby City Centre

Manchester Library & Town Hall

NOVA, London

QEII Centre

Verulam Point

Public & commercial



↑ BBC Media City Salford


An important milestone for the BBC moving many departments and staff from London to Salford. A complete internal sign scheme. Design by ID-SR (Sheppard Robson).

7 Manchester Library and Town Hall
The re-furbishment of Manchester
Library and Town Hall Extension
has transformed the buildings into
a welcoming space for business and
leisure. A complete internal sign
scheme including safety signs. Design
by Rivermeade, Ryder Architecture
and Ian Simpson Architects.

→ Verulam Point St. Albans

From dated office block to prestigious workspace the Cat A refurbishment of Verulam Point has been an incredible transformation. Design by Spratley & Partners.





Public & commercial



↑ Battersea Power Station, London

The iconic Grade II* listed building and surrounding area now re-created as an exciting mix-use commercial and residential neighbourhood. Large scale external signs as well as internal signs in the residences. Design by Holmes Wood.

↗ Derby City Centre

A pedestrian sign scheme using fingerposts and monoliths. The shape of the extruded support posts derives from a gear – an echo of Derby's engineering history. Design by Placemarque.

→ Aga Khan Centre, London

A striking building in the area behind King's Cross containing numerous courtyards and gardens. A complete interior and exterior sign scheme designed to echo the minimal building by a leading Tokyo architect. Design by Rivermeade and brightdotdesign.

→ NOVA Victoria

A newly created area provides residential and commercial accommodation as well as extensive restaurant and recreational outlets. External stainless steel signs including illuminated monoliths. Design by PLP Architecture.









↑ Harrods, London

Rivermeade developed a design concept from Pentagram into a family of directional and location signs illuminated with light sheets. Design by Pentagram and Rivermeade.

Retail

Bluewater

Coal Drop's Yard, London

Fabergé

Hammerson

Harrods, London

Mailbox, Birmingham

Manchester Arndale

Sotheby's

Westquay, Southampton

Retail



↑ Westquay Shopping Centre. Southampton

Another Hammerson Shopping Centre.

A complex, curved and illuminated high
level logo sign. Design by Holmes Wood.

→ Sotheby's London

One of London's leading auction houses. Rivermeade worked closely with the Sotheby's design team to develop a series of directional and location signs to complement the new reception area and reflect the qualities of the Sotheby's brand. Design by Rivermeade and Sotheby's.

→ Mailbox, Birmingham

A high end shopping and office development in the city centre of Birmingham. It serves as the base for BBC Birmingham and houses one of seven Harvey Nichols department stores in the United Kingdom. The signs are a fresh approach to directing visitors around a retail area. Design by Holmes Wood.





Retail



↑ Coal Drops Yard

Part of the exciting development behind King's Cross Station – an old industrial area transformed. A family of bronze directional and location signs. Design by Holmes Wood.

→ Harrods, London

Rivermeade developed a design concept from Pentagram into a family of directional and location signs most of which are internally illuminated using light sheets rather than conventional LEDs. A very large manufacturing project. Design by Rivermeade & Pentagram.

→ Bullring, Birmingham

A Hammerson shopping centre.
The signs were designed to be easily updated to accomodate tenant changes.
Design by Holmes Wood.







The Peninsula, London Superbly situated alongside Hyde Park Corner and Wellington Arch, The Peninsula London occupies one of the city's most prestigious addresses. Newly built and impeccably designed to harmonise with the surrounding heritage buildings, the hotel is just steps away from Kensington Gardens, and other iconic attractions. Design Rivermeade & David Deai Design.

Hotels & resorts

Adare Manor Ireland

Belmond Cadogan London

Corinthia London

Hilton Park Lane

Kimpton Fitzroy London

London Hilton Metropole

L'Oscar London

Nomad

Principal Manchester

Rosewood London

Le Touessrok Mauritius

The Beaumont

The Peninsula London

The Wigmore London

Hotels & Resorts







As part of the refurbishment of the conference and banqueting area of the hotel Rivermeade provided signs using individual bronze letters. Design by the GA Group.

→ The Peninsula, London

Newly built and impeccably designed to harmonise with the surrounding heritage buildings, the hotel is just steps away from Kensington Gardens, and other iconic attractions. Design Rivermeade & David Deai Design.

→ The Beaumont, London

Opened in 2014, The Beaumont is a five-star luxury London hotel with an old world aesthetic and values inspired by the great hotels of the 1920s. Design by Rivermeade.



→ Principal, Manchester

Rivermeade provided wayfinding and sign design consultancy for six very different Principal hotels. This is the very successful conversion of a former landmark insurance building. Design by Rivermeade and Gorgeous Group.



Hotels & Resorts







↑ Le Touessrok Mauritius

A simply beautiful and luxurious resort hotel. Site survey, design development and manufacture of a family of external signs. The extreme weather conditions on the island posed difficult challenges with the choice of materials and manufacturing specification.

Design by Pentagram.

↗ Art'otel London

The bold colours, original ideas and unique art created by Signature Artist, Jaime Hayon, shape the design of the stylish bedrooms, suites and lobby. Design by Holmes Wood.

→ Kimpton Fitzroy London

A fantastical looking 19th century landmark building in Bloomsbury with a famous ornate terracotta exterior. All internal and external signs. Design by Rivermeade.





Residential

Abell & Cleland

Battersea Power Station

Chelsea Barracks

Fenman House

Gasholders Building

Manchester Life

One Kensington Gardens

Richmond Estate

Tapestry Building

Television Centre

West End Gate

Gasholders Building London

Luxury apartments created within an old gas holder in an area behind King's Cross Station. All internal and external signs. Design by Holmes Wood.

Residential



- ${\color{red} \uparrow} \ \textit{Chelsea Barracks London}$
- One of the finest residential developments in London on an iconic site with 7 garden squares, town houses and apartments. All internal and external signs. Design by Squire & Partners.
- Richmond Bridge Estate London
 A delightful estate of luxury apartments on the banks of the Thames. Rivermeade replaced the existing sign scheme with etched brass plates designed by Jeremy Pemberton, one of the residents.
- → One Kensington Gardens London

 A development of luxurious
 apartments in Kensington. All
 internal and external signs –
 the individual letters fixed to a
 horizontal bar were a challenge
 to manufacture. Design by David
 Chipperfield Architects.





Residential



- ↑ Tapestry Building, King's Cross

 The industrial area behind King's
 Cross has been transformed
 with luxury residential buildings,
 shops and restaurants. Design
 by Holmes Wood.
- 7 Faraday House London
 Residential apartments within the huge development at Battersea
 Power Station. All internal and external signs. Design by Holmes Wood.
- → Television Centre London

 Originally home to BBC Television and now regenerated into an area with apartments, an office building, cinema, restaurants and a hotel.

 All internal and external signs.

 Design by Holmes Wood.







Natural History Museum, London Sir David Attenborough's compelling words, 'The future of the natural world, on which we all depend, is in our hands' were unveiled in bronze lettering outside the Museum's main entrance.

Arts & Heritage

Castle Howard

English Heritage

HOME Manchester

Haddon Hall

National Portrait Gallery

National Trust

Natural History Museum

Royal Academy of Dance

Salisbury Cathedral

Science Museum

Somerset House

Stonehenge

The Box

The V&A

Wellcome Collection

Wigmore Hall

Arts & Heritage



↑ English Heritage Stonehenge

The most visited EH site. Signs throughout the site made when the new Stonehenge Visitors' Centre opened in 2013. Design by Denton Corker Marshall.

↗ Science Museum, London

New galleries and home to the most significant medical collections in the world. 'Quietly Stunning' says The Times. All interpretive and secondary signs. Design by Holmes Wood. → Castle Howard, Yorkshire

A striking new external sign scheme for Castle Howard made by Rivermeade designed by Whybrow Pedrola.





Arts & Heritage



- ↑ National Portrait Gallery, London

 The Inspiring People project has transformed the NPG. This is a complete re-presentation of the collection combined with a significant re-furbishment of the building.

 Design by Holmes Wood.
- 7 Royal Academy of Dance, London
 The new global headquarters gives
 RAD better education and training
 facilities, a new shop and cafe.
 Design by Wolfe Hall.
- → The Box, Plymouth

The Box is Plymouth's major new museum, art gallery and archive. Galleries showcase the city's various collections, works of art, archive film and photography.

Design by Holmes Wood.





Arts & Heritage




- ${f ilde{ iny}}$ National Portrait Gallery, London
- The Inspiring People project has transformed the NPG. This is a complete re-presentation of the collection combined with a significant re-furbishment of the building. Design by Holmes Wood.
- → Royal Academy of Dance, London

 The new global headquarters gives
 RAD better education and training
 facilities, a new shop and cafe.

These include seven brand new studios; the Aud Jebsen Studio Theatre; the Wolfson Library; and an archive housing and displaying a collection of over 75,000 dance and RAD related objects. Design by Wolfe Hall.







→ The Catalyst, Staffordshire

The Catalyst is a University within a building. It brings together social, study teaching and support functions as well as delivering events space, community space, food outlets and more. Design by Holmes Wood.

Education

BPP Business School

Catalyst

London Business School

Oxford Brookes University

OXCIS

Royal College of Art

University of Cambridge

Univeristy of Greenwich

University of Manchester

University of Oxford

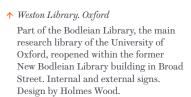
University of Winchester

Royal Academy of Dance

Education







→ The Catalyst, Staffordshire

A University hub providing world-class services and settings to support students through their education and towards their employment, the building will also welcome, both current and future students, staff and employers. Design by Holmes Wood.

→ Oxford Brookes University

Opened in 2013 the John Henry Brookes Building has won national architectural awards. A family of internal and external signs. Design by Holmes Wood.





Education







← Royal Academy of Dance, London


The new global headquarters gives
RAD better education and training
facilities, a new shop and cafe.

These include seven brand new studios; the Aud Jebsen Studio Theatre; the Wolfson Library; and an archive housing and displaying a collection of over 75,000 dance and RAD related objects. Design by Wolfe Hall.

- ↑ University of Winchester

 A family of internal and external signs including a series of very large monoliths. Design by Holmes Wood.
- → University of Oxford

 For many years Rivermeade has manufactured and installed signs for the many buildings and areas operated by the University. Design by Holmes Wood.





Wimbledon AELTC, London

"Firstly can I just reiterate how incredible all the wayfinding is looking. I know it has been a real push but you should all be incredibly proud of it, I know I am. Please extend my thanks to the wider team."

Emily Kavanagh Collins

Creative Operations Lead Communications & Marketing AELTC

Sports & Leisure

Emirates Stadium

London Aquatics Centre

London 2012 Olympics Stadium

Manchester City Stadium

The O2 Arena

The Oval

Oxford University Sports Centre

Sir Chris Hoy Velodrome

Twickenham Stadium

West Ham Stadium

Wimbledon AELTC

Sports & Leisure









↑ Wimbledon AELTC, London

Rivermeade has successfully completed a major wayfinding project for The All England Lawn Tennis Club at Wimbledon. Some 750 individual signs were manufactured and installed across the Grounds and Centre Court in time for The Championships 2022 → Twickenham Stadium

The home of England Rugby. All of the external and internal signs at the time of the re-furbishment of the stadium in 2009. Design by Richard Conn.

→ Wimbledon AELTC, London

Additional work in No.1 Court area was completed in 2023. Many of the signs were extremely complex and included information kiosks and items of furniture. Design by Maynards.



Noak Cancer Centre, London A new research and treatment facility, funded by The Royal Marsden Cancer Charity. All signs designed, manufactured and installed by Rivermeade.

Health

Anavo Care Home

Fetal Clinic

Oak Cancer Centre

The Manor Surgery

Schoen Clinic

St. Bernard's Hospital, Gibraltar

Whittington Hospital

Health




- ↑ Fetal Medicine Research Institute
 All interior and exterior signs on 5 floors
 of a modern hospital and research
 facility in South London occupied by
 the Fetal Medicine Foundation and
 King's College Hospital. Design by
 A21 Architects.
- Anavo Care Home Crewe
 Signs designed to be extremely easy to read Simple sans serif text, controlled reflection, no sharp edges or corners, lower fixing heights, enhanced use of symbols. DEsigned by Rivermeade.
- → Oak Cancer Centre, London

 A new research and treatment facility, funded by The Royal Marsden
 Cancer Charity. All signs designed, manufactured and installed by
 Rivermeade.







Illuminated fire exit sign. A sign illuminated with a light sheet being tested. This illumination method provides a completely even light distribution with no spotting or highlights.

Safety Signs

We have developed a premium range of fire safety and statutory signs made in high quality materials which will complement the most carefully designed interior.

We also provide a service to survey, plan and locate these signs following DDA 'best sign practice' and current UK and EU legislation.

Safety signs



- ↑ Quadrant 3. London. An illuminated

 Fire exit sign developed for the
 Quadrant 3 building in Regent's Street.

 The sign housing has been made from
 bronze toned brass to match the metal
 finishes within the building.
- 7 Manchester Library & Town Hall.

 A double sided non-illuminated sign held within a stove enamelled frame and suspended on stainless steel rods. The face panel is stove enamelled aluminium silk screen printed. This illustrates the quality difference between a Rivermeade manufactured sign and a conventional

'off the shelf' solution.

 \rightarrow Bloomberg, London.

Fire exit sign, symbols and level indicator cut from aluminium. This unusual Fire exit graphic requires Building Control approval.







Talk to us

Rivermeade Roslin Road London W3 8BW

Phone +44 (0) 208 896 6900

Email sales@rivermeade.com

Web rivermeade.com

All images copyright of Rivermeade, with additional images courtesy of Jim Stephenson, Edward Bishop and Luke Hayes.

QUALITY & CRAFTSMANSHIP

RIVERMEADE

SINCE 1974